

Joytech Products Co., Ltd.

LED wall pack light

- Die-Cast housing with UV resistant powder coating
- Impact resistance PC cover
- Operating temperature: -20°C to 50°C
- THD<15%,Power Factor >0.9 radiation,No mercury pollution.
- AC 100-277V,CCT 2600~7000K.















50,000 hours Lifespan 80% Energy saving over HID lamp

Parameter

Model	Input Power Watts	Lumens(LM)	NET Weight (Kg)	CTN Size (inch)
JP-WP295-24W-L	24W	2162-2514	3.52	L13.2" xW6.2" xH11.1"
JP-WP295-48W-L	48W	4322-4826	3.81	L13.2" xW6.2" xH11.1"
JP-WP362-80W-L	80W	7214-7985	4.72	L16.4" xW7.3" xH13.1"
JP-WP362-100W-L	100W	8985-10112	4.91	L16.4" xW7.3" xH13.1"
JP-WP362-120W-L	120W	10756-12013	4.92	L16.4" xW7.3" xH13.1"
JP-WP362-150W-L	150W	13560-14923	4.95	L16.4" xW7.3" xH13.1"
JP-WP366-60W	60W	4299-4850	5.5	L16" xW11.3" xH10.1"
JP-WP366-80W	80W	6325-6586	5.5	L16" xW11.3" xH10.1"
JP-WP366-120W	120W	10458-11533	8.0	L16" xW11.3" xH10.1"
JP-WP366-150W	150W	11706-12158	8.0	L16" xW11.3" xH10.1"

Widely replace HID/HPS/MH/CFL



LED wall pack











Traditional wall pack (MH/HPS)

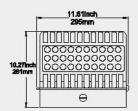


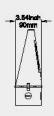
Joytech Products Co., Ltd.

Dimensions



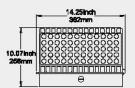
JP-WP295-24W-L JP-WP295-48W-L



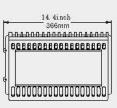




JP-WP362-80W-L JP-WP362-100W-L JP-WP362-120W-L JP-WP362-150W-L











Applications

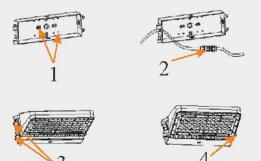






Spot stadiums, Industrial lighting, Architectural lighting etc

Istallation



- 1. Lock the driver case on the wall with screws
- 2. Screw off the cable lug to connect the wire and screw it up
- 3. Put the lamp's spindle hole into the driver case hole
- 4. Connect the wire in the driver case well, screw up the nuts on the side









- 1. Lock the driver case on the wall with screws
- 2. Screw off the cable lug, put the wire through the PG connector, wired well and screw it up
- 3. Put the lamp's spindle hole into the driver case hole
- 4. Screw up the nuts on the side

E-Mail ; sales@joytech-jpc.com.tw Website : www.joytech-jpc.com.tw